

2024 CATALOGUE

IUSTLĘR



WELCOME TO HUSTLER COUNTRY

Welcome to Hustler Country!

A place where people earn their keep. In Hustler Country we build mowers that last. Mowers not afraid of a little hard work.

We develop new products and improve existing ones - it's a source of pride. And it's that pride, plus our hard work and our ingenuity, that come together to create the most innovative, hard-working outdoor power equipment solutions for you.

TABLE OF CONTENTS

HUSTLER RESIDENTIAL DASH XD RAPTOR SERIES RAPTOR X RAPTOR XD RAPTOR XDX HUSTLER COMMERCIAL FASTRAK SERIES FASTRAK FASTRAK SDX **X-ONE SERIES** SUPER Z SERIES SUPER Z HYPERDRIVE SERIES SUPER 104 SERIES SUPER S SERIES **RESIDENTIAL SPECIFICATIONS COMMERCIAL SPECIFICATIONS** ACCESSORIES

4-5 6-7 8-9 10 11 12-13 14-15 16-17 18 19 20-21 22-23 24-25 26-27 28-29 30-31 32-33 34-35



IMPROVING LIFE & LAWN CARE

HUSTLER

In 1964, Hustler introduced the world's first twin-lever zero-turn lawn mower. Today, the twin-lever design created by Hustler is used by most zero-turn manufacturers. With a jump on the competition, Hustler quickly began improving the original design by implementing a rigorous R&D program to engineer, test, and push the envelope on what was possible with a zero-turn mower for the commercial market.

In 2012, Hustler took these years of innovation and experience with commercial equipment and put that knowledge into a residential zero-turn mower called the Raptor[®]. The success of the Raptor led to a complete series of Raptor models, and eventually spun off the Dash[®] Series.

Today, homeowners rely on Hustler equipment for its durability, reliability and professional cut quality. They also depend on our quality customer service, product warranties and our Australia-wide network of servicing dealers.

THE HUSTLER[®] ADVANTAGE

SMOOTHTRAK[™] STEERING

Developed over decades of experience. Precision control designed to help trim and manoeuvre easily around obstacles.

INTEGRATED PARK BRAKE

Hustler was the first to integrate the parking brake into the twin-lever design. This design was patented for years and continues to be a great safety measure for operators.

FABRICATED DECKS

Our fabricated welded-steel decks are designed to handle harsh conditions. Heavy-gauge steel and reinforced impact areas help prolong the life of the deck.

TOUGH FRAMES

Fabricated welded-steel frames, thick front axles and forks with heavy-duty caster yokes help your mower last for years. Our frames are tested for thousands of hours on concrete test tracks with inclines and embankments.

SIMPLE DESIGN

More engineering doesn't always mean more parts or more complexity. Quite the opposite. We engineer our mowers for easy serviceability with flip-up seat pans, removable floor pans, and vented pulley covers.

PRECISION CUT QUALITY

Our decks are not only tough, but engineered to give homeowners a clean, crisp cut. This comes from decades of learning how the airflow inside the deck stands grass blades up during the cut. Make your neighbors jealous with a beautifully manicured yard and well-defined stripes.















The Dash XD is Hustler's most compact residential mower designed for smaller property owners. The smaller design makes it ideal for garage storage and fitting through tight spaces like fence gates. One piece fabricated frame and welded steel deck come standard along with bolstered seat, Kawasaki[®] power & BigBite[™] tyres.

Engine	Deck Sizes Available		
15HP* - Kawasaki FR541	34", 42"		

2yr / 200hr residential warranty**





Welded Fabricated Steel Deck 11 ga. welded fabricated steel deck adds durability compared to a stamped deck.

Bolstered Seat Bolstered with built-in lumbar support.

Standard Engine Guard





Fabricated Steel Frame 1"x 2" fabricated steel frame making it tough and durable.

18" BigBite™ Rear Tyres We worked directly with the tyre manufacturer on this design.

Foot-Operated Deck Lift

Easily adjust the deck height between 1.5"- 4.5".

Compact Size

Easily fits through most gates to tackle fenced-in backyards. The small footprint makes it ideal for storing in a garage.

Kawasaki[®] Power V-Twin Kawasaki® engine



RAPTOR SERIES SHARED FEATURES

1

2

3

4

5

Welded Steel Deck Welded fabricated steel deck helps add durability and can extend the mower's life.

Wide Stance Designed to provide ample room adding to the comfort for the operator.

SmoothTrak[™] Steering Precision control designed to help trim and manoeuvre easily around obstacles.

Bolstered Seat Helps provide a comfortable ride with armrests and airflow to the back.

Rubber Floor Mat Helps provide comfort by minimising vibration on the operator's feet. Standard on all Raptor models.



RAPTOR SERIES





The legendary Raptor X packs all the performance and reliability Hustler is known for into a simple and durable design. We engineer our mowers to be maintenance and service friendly for the everyday homeowner. From the frame to the deck to our trademark steering, the Raptor X delivers excellent cut quality for a well manicured lawn. We've put thousands of hours of R&D and testing into the Raptor Series, which is why it's backed by a 3yr / 300hr warranty**.

Engine	Deck Sizes Available
21.5HP* - Kawasaki® FR651	42"
23HP* - Kawasaki® FR691	54"


3yr / 300hr Residential Warranty**



Bolstered Seat Helps provide a comfortable ride with armrests and airflow to the back.



Kawasaki[®] Engine Powered by a V-Twin Kawasaki® Engine.



Exclusive BigBite[™] Rear Tyres We worked directly with the tyre manufacturer on this design. You will not find them anywhere else.



The Raptor XD is the ideal zero turn for homeowners with up to 3.2 acres of property. With engine options up to a 23HP* Kawasaki® and deck options up to a 54-inch deck, the Raptor XD is a premium lawn mower in the residential zero turn category. Like all Raptors, we've spent decades and thousands of hours perfecting our durable fabricated decks that provide a crisp, clean cut-quality. Raptor XDs are backed by a 3yr / 300hr warranty**.



Engine	Deck Sizes Available
21.5HP* - Kawasaki® FR651	42"
23HP* - Kawasaki® FR691	48", 54"

3yr / 300hr Residential & Commercial Warranty**

UPGRADES FOUND ON THE RAPTOR XD



Higher-Back Seat and Added Padding For all day comfort.



Additional 48" Deck Size Option Available

¹Guidance and recommendations based on total property size and will vary depending on yard and terrain conditions. See your local dealer for expert advice. *As rated by the engine manufacturer. ** See owner's manual for warranty details and information. Certain restrictions apply.

¹Guidance and recommendations based on total property size and will vary depending on yard and terrain conditions. See your local dealer for expert advice. *As rated by the engine manufacturer. **See owner's manual for warranty details and information. Certain restrictions apply.



Compared to Raptor X.



Larger BigBite[™] Drive Tyres Up to 20" on the rear tyres. Larger Transmissions Hydro-Gear® ZT-28008.

RAPTOR SERIES






The Raptor XDX is at the top of Hustler's residential zero turn category. It has commercial-grade features like a 10-gauge fabricated deck, cast steel deck hangers, vented and toolless removable pulley covers. The XDX also reaches up to 12.9km/h with Hydro-Gear® ZT-3100® commercial transmissions making for a smooth ride. The 5-inch-deep deck is designed to allow for mowing through thick grass at top speeds. The heavy-duty XDX is backed by a 3yr / 400hr residential and commercial warranty**.


Engine	Deck Sizes Available
23HP* - Kawasaki® FR691	48"
24HP* - Kawasaki® FR730	54", 60"

3yr / 400hr Residential & Commercial Warranty**

UPGRADES FOUND ON THE RAPTOR XDX



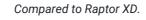
Higher-Back Seat and Added Padding For all day comfort.



Larger 22" BigBite™ Drive Tyres



Commercial-Grade Deck 10 ga. with front bull nose bumper



HUSTLER

¹Guidance and recommendations based on total property size and will vary depending on yard and terrain conditions. See your local dealer for expert advice. *As rated by the engine manufacturer. ** See owner's manual for warranty details and information. Certain restrictions apply.





BUILT FOR ALL DAY, EVERYDAY PERFORMANCE

Whatever your daily hustle, you need equipment that's Built to Work. Long days and rough conditions can take their toll, and when you rely on your equipment to earn a living, downtime is costly and inconvenient. That's why every Hustler mower is Built to Work, not built to a price. Hustler mowers front up day after day, year after year, ready to work hard.

For a better built mower that's got your back, and your back pocket, you can't beat Hustler.

EXCLUSIVE COMMERCIAL FEATURES



HYPERDRIVE SYSTEM

Reducing the temperature of the oil in your wheel motors is key to extending the life of your hydraulic system. Hustler's exclusive HyperDrive system helps do just that with temperature regulation and tough components designed to keep your mower at peak performance. Available on the Super Z HyperDrive and Super 104 models.

VX4 DECK TECHNOLOGY

The VX4 Deck combines four performance features to help provide a quick, clean, and professional looking cut: Versatility, Velocity, Vacuum and Volume. The combination allows professionals to move grass through the deck efficiently and consistently. Available on the X-One, Super Z & Super Z HyperDrive models.

COMMERCIAL-GRADE ENGINES

The Hustler Commercial range features commercial-grade, heavy-duty Kawasaki® engines that are built for the toughest jobs.

ROLLOVER PROTECTION SYSTEM (ROPS)

Hustler Commercial Zero Turns include a Rollover Protection System (ROPS) to keep you safe when mowing on difficult terrain. Available on Hustler Commercial Zero Turns.

I3M[™] SUSPENSION SEAT

The high-back I3M[™] seat features adjustable armrests and a 3-inch travel range giving you maximum comfort all day, everyday.

UNMATCHED WARRANTIES

Hustler Mowers are built to the highest of standards. That is why our warranties across the commercial range include no hour limits# to give you added peace of mind for years to come. *No hour limit commercial warranties available on the X-One, Super Z & Super Z HyperDrive models.

COMMERCIAL















FASTRAK & FASTRAK SDX SHARED FEATURES

1

Magnetic Top Pin Deck Lift System Adjust the deck height between 1.5" -4.5" with your foot.

2

3

SmoothTrak[™] Steering Precision control designed to help trim and manoeuvre easily around obstacles.

Cast Deck Hangers Designed to help improve durability.





1.5" x 3" tubular steel fabricated frame with front and rear tie downs.





Easy Serviceability Flip-up seat pan, removable floor pan, and toolless removable pulley covers to make maintenance easy and simple.



Less Clutter Under Seat Provides airflow aiding in keeping transmissions cooler.



Transmissions Serviceable Hydro-Gear® Transmissions.



Welded Steel Deck 10 ga. welded fabricated steel.



BigBite™ Tyres Excellent traction designed not to tear up turf. We worked directly with the tyre manufacturer on this product.

UPGRADES FOUND ON THE

FASTRAK SDX

Compared to FasTrak

Engine	Decks Sizes Available		
22HP* - Kawasaki FX691	48"		
23.5HP* - Kawasaki FX730	54" , 60"		

4yr / 1000hr Residential & Commercial warranty**







High-Back Suspension Seat Shields the operator from bumps. EVC cushion designed to help take pressure off the tailbone and lower back.



Commercial-Grade Kawasaki[®] FT Engine With Vortical Air Filtration. Cleans debris to help extend engine life.

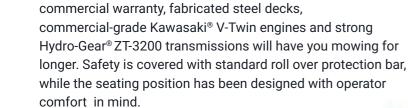


3.9

ACRES PER HOU

Dual Roto-Molded Fuel Tanks 32 litre fuel capacity and dual fuel gauges.

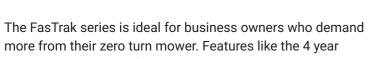




Engine	Deck Sizes Available		
22HP* - Kawasaki® FT691	48"		
24HP* - Kawasaki FT730	54", 60"		

4yr / 750hr Residential & Commercial warranty**

Standard Dual USB Port



FASTRAK







X-ONE

The X-ONE is built for the full-time commercial landscaper to provide all day, every day performance. The 54" or 60" cutting decks offer flexibility, making this model suited to both large area mowing and jobs where narrower access is required. The VX4 Deck technology is engineered for extreme vacuum to efficiently draw grass and leaves up into the mower blades resulting in a consistent cut for all grass types including thin dry grass.

Engine	Deck Sizes Available		
27HP* - Kawasaki® FX850	54"		
29.5HP* - Kawasaki® FX850 EFI	60"		

5yr / 1200hr Residential & 2yr / no hour limit Commercial warranty**

IDEAL FOR UP TO 6.3

ACRES PER HOUR



I3M[™] Suspension Seat High-back seat with adjustable armrests and 3-inch travel range.



Commercial-Grade Engines Kawasaki® FX Engines backed by a 3-year warranty**.



Fabricated Frame 1.5" x 3.0" steel single piece fabricated frame.

2

VX4 Deck Fabricated 7 ga. steel engineered for extreme vacuum for performance and cut quality.

4

5

¹Guidance and recommendations based on total property size and will vary depending on yard and terrain conditions. See your local dealer for expert advice. *As rated by the engine manufacturer. ** See owner's manual for warranty details and information. Certain restrictions apply.

VX[™] Deck

Fabricated 7 ga. steel engineered

for extreme vacuum to deliver an

excellent after cut appearance.



SmoothTrak[™] Steering Precision control to help trim and manoeuvre easily around obstacles.

Commercial-Grade Torque Hydro-Gear[®] ZT-4400[™].



Foot-Operated Deck Lift Easily adjust the deck height between 1"- 5.5" with your foot.



I3M[™] Seat High-back seat with adjustable armrests and 3-inch suspension travel range.



Engine	Deck Sizes Available
35HP* - Kawasaki® FX1000	54", 60"

5yr / 1200hr Residential & 2yr / no hour limit Commercial warranty**





Commercial-Grade Torque Hydro-Gear[®] 21cc PY pumps and Parker TG wheel motors.



Heavy-Duty Hydraulics With 11 litre oil reservoir, oil cooler w/ fan & hot oil shuttle.



IDEAL FOR UP TO **6.8**

ACRES PER HOUR

Commercial-Grade Engines Kawasaki[®] FX Engines backed by a 3-year warranty**.



Power meets productivity with the Super Z Series. With ground speed up to 22.5 km/h, the Super Z offers a great compromise between high productivity and compact size, while the dual fuel tanks up to 45 litre total capacity means less stopping and more mowing. The cutting deck options offer super flexibility, making this range suited to both wide area applications and jobs where a narrower machine is required.



¹Guidance and recommendations based on total property size and will vary depending on yard and terrain conditions. See your local dealer for expert advice. *As rated by the engine manufacturer. ** See owner's manual for warranty details and information. Certain restrictions apply.

Flip-up seat pan, removable maintenance.



SUPER Z HYPERDRIVE

RD = Rear Discharge

Engine	Deck Sizes Available		
36HP* - Kawasaki® FX1000	60", 60" RD, 72", 72" RD		
38.5HP* - Kawasaki® FX1000 EFI	60", 72"		

5yr / 1200hr Residential & 2yr / no hour limit Commercial warranty**

HYPERDRIVE SYSTEM

Reducing the temperature of the oil in your wheel motors is a key to extending the life of your hydraulic system. Hustler's exclusive HyperDrive system helps do just that with temperature regulation and heavy-duty components designed to keep your mower at peak performance.



HyperDrive Hydro System Features industrial-grade pumps and motors to handle tough jobs and long days.



Parker® TG280 Wheel Motors



Industrial-Grade Slipper **Piston Pumps** These pumps are typically found on larger equipment like skid steers.





Commercial-Grade Engines Kawasaki® FX1000 or Kawasaki[®] FX1000 with EFI engine options.



5

Ample Torque Danfoss DDC-20 pumps and Parker® TG wheel motors.

VX4 Deck Fabricated 7 ga. steel deck engineered to help move grass at high speed while maintaining cut-quality.

¹Guidance and recommendations based on total property size and will vary depending on yard and terrain conditions. See your local dealer for expert advice. *As rated by the engine manufacturer. ** See owner's manual for warranty details and information. Certain restrictions apply.

SUPER Z HYPERDRIVE

Power meets productivity with the Super Z HyperDrive Commercial zero turn mowers. Fast ground speed combined with a range of side discharge or rear discharge cutting decks offer super flexibility, making this model suited to a wide range of applications. The HyperDrive system also ensures long term reliability and performance, with industrial-grade hydro transmissions and temperature regulation to keep you going all day in hot conditions when others would give up.

Foot Operated Deck Lift Easily adjust the deck height between 1"- 5.5"



I3M[™] Suspension Seat With Upholstered Armrests High-back seat with adjustable armrests and 3-inch travel range.



Easy Serviceability Flip-up seat pan, removable floor pan, and vented pulley covers for easy and simple maintenance.

SUPER 104

Engine	Deck Sizes Available		
38.5HP* - Kawasaki® FX1000 EFI	104"		

Syr / 1200hr Residential & 2yr / no hour limit Commercial warranty**





HyperDrive Hydro System Features industrial-grade pumps and motors to handle tough jobs and long days.



104" Width of Cut Widest zero turn available from Hustler Mowers.



IDEAL FOR UP TO 9.2

ACRES PER HOUR

80" Transport Width Fits most trailers making it easy to transport from job-to-job.



HyperDrive Hydro System Features industrial-grade pumps and motors to handle tough jobs and long days.

SmoothTrak[™] Steering Precision control designed to help trim and manoeuvre easily around obstacles.



Height Adjustment Raising and lowering your cutting height is easy.

80" Transport Width Fits most trailers making it easy to transport from job-to-job.

¹Guidance and recommendations based on total property size and will vary depending on yard and terrain conditions. See your local dealer for expert advice. *As rated by the engine manufacturer. ** See owner's manual for warranty details and information. Certain restrictions apply.



A true no-compromise wide area Zero Turn mower, the Hustler Super 104 delivers unrivalled productivity. Offering a fast 17.7 km/h ground speed and huge 104" mowing width, the Hustler Super 104 cuts more grass in less time, while the industrial grade hydro transmissions, and huge 45.4L fuel tank, mean you can stay in the seat mowing for longer. Operator comfort is second to none with a deluxe high-back suspension seat, effortless hydraulic deck lift, SmoothTrak™ Steering and a handy oversized cup holder ensuring every shift is a comfortable one.



104" Width of Cut Widest zero turn available from Hustler.

IDEAL FOR UP TO 2.3 ACRES PER HOUR

SUPER S





Engine	Deck Sizes Available

5yr / 1200hr Residential & 6yr / 1000hr Commercial warranty**

36"

Compact Stance

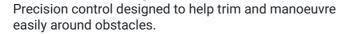
Perfect for tight spaces and trailering from job-to-job.

VX Deck

Fabricated 7 ga. steel deck, engineered for extreme vacuum performance and cut quality.

SmoothTrak[™] Steering

19HP* - Kawasaki FX600





¹Guidance and recommendations based on total property size and will vary depending on yard and terrain conditions. See your local dealer for expert advice. *As rated by the engine manufacturer. ** See owner's manual for warranty details and information. Certain restrictions apply.







5 Hand-operated lever and pin to adjust deck/cutting height.

Spring loaded suspension platform designed for all day comfort.

Wide Operator Platform For mowing comfort and operator stability.



Service Friendly Design and service fast and easy.



Designed to make maintenance



Adjustable Speed Controls Allows you to go at your own pace for control. Also helps with training new operators. 29

RESIDENTIAL MOWERS - SPECIFICATIONS





COMMERCIAL MOWERS - SPECIFICATIONS

	FASTRAK	FASTRAK sdx	X-ONE	SUPER Z	SUPER Z HYPERDRIVE	SUPER 104	SUPER S
CUTTING WIDTHS	48", 54" & 60" side-discharge, 10ga. fabricated deck	48", 54" & 60" side-discharge 10ga. fabricated deck	54" & 60" side-discharge 7ga. fabricated VX4 deck	54" & 60" side-discharge 7 ga. fabricated VX4 deck	60" & 72" side-discharge / 60" & 72" rear-discharge 7 ga. fabricated VX4 decks	104" rear-discharge 11ga. fabricated deck	36" Side-discharge 7ga.fabricated deck
ENGINE Configurations	22HP* Kawasaki® FT691 V-Twin 24HP* Kawasaki® FT730 V-Twin	22HP*Kawasaki® FX691 V-Twin 23.5HP*Kawasaki® FX730 V-Twin	27HP*Kawasaki®FX850 V-Twin 29.5HP*Kawasaki®FX850 EFI V-Twin	35HP*Kawasaki® FX1000 V-Twin	36HP*Kawasaki®FX1000V-Twin 38.5HP*Kawasaki®FX1000 V-Twin EFI	38.5HP⁺Kawasaki®FX1000 V-Twin EFI	19HP* Kawasaki® FX600 V-Twin
DECK Height	Foot-operated 1.5" to 4.5" (1/4" increments)	Foot-operated 1.5" to 4.5" (1/4" increments)	Foot-operated 1" to 5.5" (1/4" increments)	Foot-operated 1" to 5.5" (1/4" increments)	Foot-operated 1" to 5.5" (1/4" increments)	Hydraulic 1" to 5.5"(1/4" increments)	Hand-operated 1" to 5.5" (1/4" increments)
DRIVE System	Commercial-duty Dual Hydro-Gear® ZT-3200 Transmissions, serviceable w/ spin-on filters	Commercial-duty Dual Hydro-Gear® ZT-3400 Transmissions, serviceable w/ spin-on filters	Dual Hydro-Gear® ZT-4400 Transmissions	Hydro-Gear 21cc pumps, Parker TG high torque wheel motors, 3 gal. reservoir, oil cooler w/ fan & hot oil shuttle	HyperDrive industrial Danfoss slipper piston pumps, Parker TG high torque wheel motors, 11.3 litre reservoir, oil cooler w/ 9" fan & hot oil shuttle	HyperDrive industrial Danfoss slipper piston pumps, Parker TG high torque wheel motors, 11.3 litre reservoir, oil cooler w/ 9″ fan & hot oil shuttle	Hydro-Gear 12cc pump w/ Parker TL0195 wheel motors
SPEED (FWD)	Up to 16 km/h	Up to 16 km/h	Up to 19.3 km/h	Up to 22.5 km/h	Up to 25.7 km/h	Up to 17.7 km/h	Up to 14.5 km/h
FUEL CAPACITY	Dual Roto-Molded 32 litres capacity	Dual Roto-Molded 32 litre total capacity	Dual fuel tank with w/ 45 litre total capacity	Dual fuel tank with w/ 45 litre total capacity	Dual fuel tank w/ 45 litre total capacity	45.4 litres	27.63 litres
DRIVE TYRE	Up to 23" BigBite	Up to 23" BigBite	Up to 24" BigBite	Up to 26" BigBite	Up to 26" BigBite	Up to 26" BigBite	Up to 20" BigBite
SEAT	High-back adjustable suspension seat w/ arm rests	Extra high-back suspension seat w/ arm rests	High-back suspension seat w/ arm rests and 3" travel	High-back suspension seat w/ arm rests and 3" travel	Extra high-back suspension seat w/ upholstered arm rests and 3" travel	Extra high-back suspension seat w/ upholstered arm rests and 3" travel	N/A
ACCESSORIES	 Mulch kit 2-Bag non-powered catcher Mesh side catcher Steel side catcher FlexForks[®] Stripe kit Steering lever extension kit 	 Mulch kit 2-Bag non-powered catcher Mesh side catcher Steel side catcher FlexForks[®] Stripe kit Steering lever extension kit 	 Mulch kit 3-bag powered catcher BacVac catcher Catcher adapter kit Flex Forks[®] Semi pneumatic front tyres Hitch kit Steering lever extension kit 	 Mulch kit 3-bag powered catcher BacVac catcher Catcher adapter kit Flex Forks[®] Semi pneumatic front tyres Hitch kit Steering lever extension kit 	 Mulch kit 3-bag powered catcher BacVac catcher Catcher adapter kit Flex Forks[®] Semi pneumatic front tyres Hitch kit Steering lever extension kit 	 Flex Forks[®] Hitch kit 	 Mulch kit Steel side catcher

Visit hustlermowers.com.au for more specs.





ACCESSORIES & OTHER PRODUCTS (each sold separately)



NON-POWERED CATCHER

Available across the Residential and Commercial Range (2-bag catcher shown).



3-BAG POWERED CATCHER Available on X-One, Super Z and Super Z HyperDrive models.



STEEL SIDE CATCHER Available on Raptor XDX, FasTrak, FasTrak SDX and Super S.



BACVAC

Electric actuated DFS bagger system. The BACVAC has a 10-bushel capacity. Available on X-One, Super Z and Super Z HyperDrive models.



MULCH KIT

Recycles clippings back into the soil to reclaim nutrients for your lawn. Available across the Residential and Commercial Range (excludes Super 104).




LIGHT KIT - RESIDENTIAL

Help extend productivity into late hours. Kit contains two LED lights. Available on the Residential Range.



STRIPE KIT

Helps provide a professional, manicured finish to your lawn. Available on Raptor X, Raptor XD, Raptor XDX, FastTrak and FastTrak SDX.









FLEX FORKS[®]

Designed to provide operator comfort and an even cut, especially over uneven terrain or at high speeds. Available on the Residential and Commercial Ranges (excludes the Dash XD and Super S models).



HITCH KIT

Add a hitch receiver to your mower. Available on Raptor X, Raptor XD, Raptor XDX, X-One, Super Z, Super Z HyperDrive and Super 104.



STEERING EXTENSION KIT

Allows for height adjustment of steering levers to help make your mowing experience as comfortable as possible. Available on the Commercial Range (excludes Super 104 and Super S.



Designed to help protect against flat tyres. Available on the X-One, Super Z and Super Z HyperDrive.





34



For more information, please call 1300 951 594 or visit www.hustlermowers.com.au



Not all products available at all dealers. A failure by a supplier to deliver in accordance with sample description or not at all or other unintentional causes may result in some products being unavailable. Product availability, images and specifications may change without prior notice. Images may not reflect dealer inventory or unit specifications. Guidance and recommendations based on total property size and will vary depending on yard and terrain conditions - see your local dealer for expert advice. Engine descriptions, warranty and horsepower (HP) are by the engine manufacturer. For more information on our warranty, please contact your local Hustler Dealer. NOV23

2024 Hustler Mowers | PART# HUSTLERCAT2024